Kuhner shaker ©©© Kuhner Kelvin⁺



Challenge Page 1/6



Kuhner shaker @@@ **Kuhner** Kelvin⁺ Challenge Page 2/6 Fo Fo 5 11 1

How to:

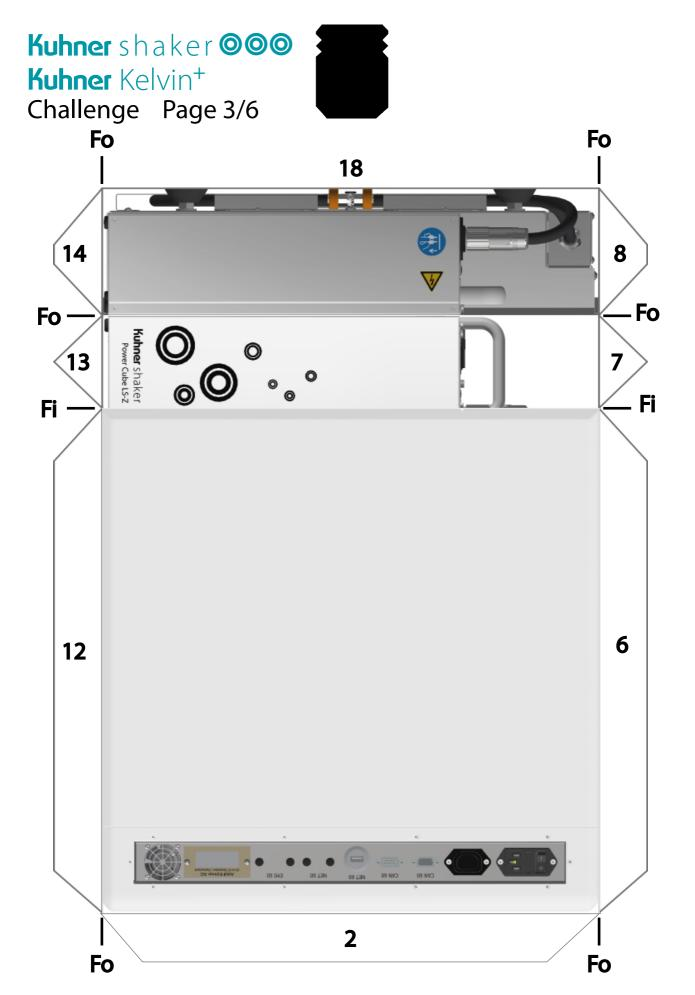
Fo

- 1. Print Out All. Settings A4: Colour, Scale 100%; Settings A3: Colour, Scale 141% (Or Fit to Paper)
- 2. Cut Out All Pieces in that Shape Like the Black Figure on Top. Example:

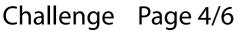


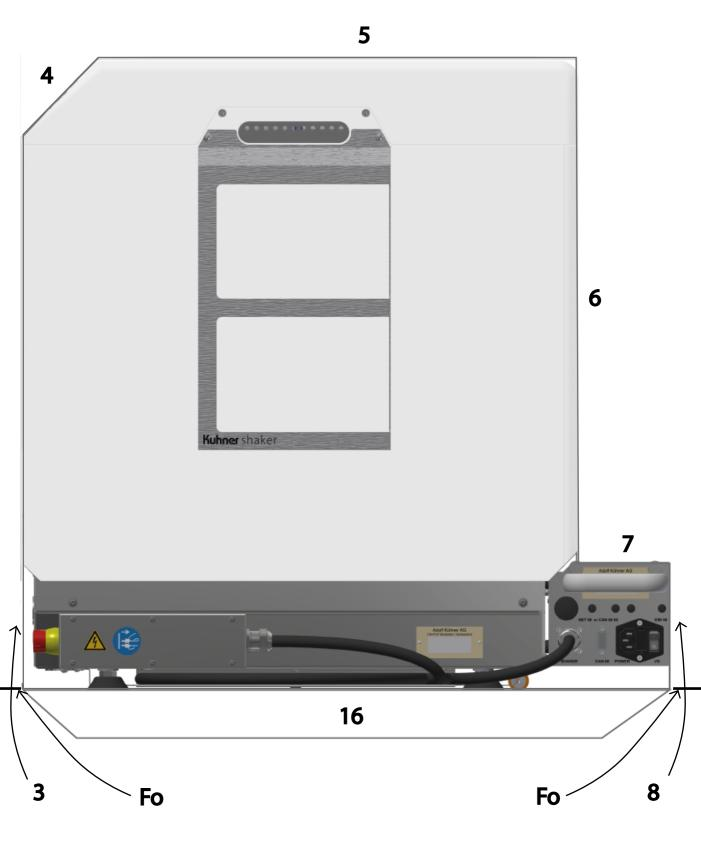
Fo

- 3. Fold the Papers At the Marks: Fo = Fold out (back to back); Fi = Fold in (Front to Front)
- 4. Bond the Glue Lap Under the Edge With the Same Number. Start With #1 and So On.
- 5. Start Filming Your Challenge / Taking Pictures



Kuhner shaker ©©© Kuhner Kelvin⁺

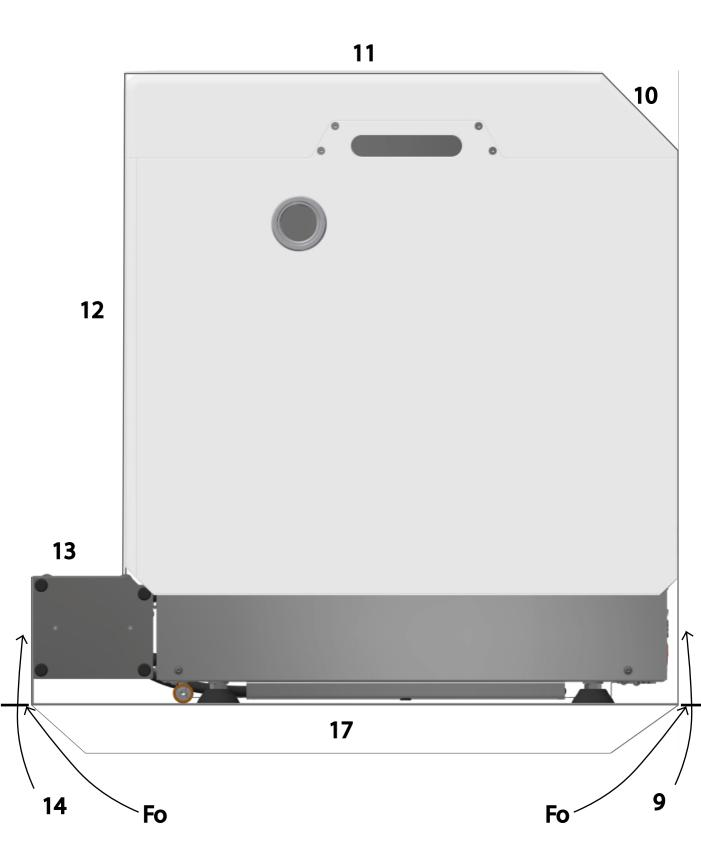




Kuhner shaker ©©©
Kuhner Kelvin⁺



Challenge Page 5/6



Kuhner shaker @@@ Kuhner Kelvin⁺



Challenge Page 6/6

